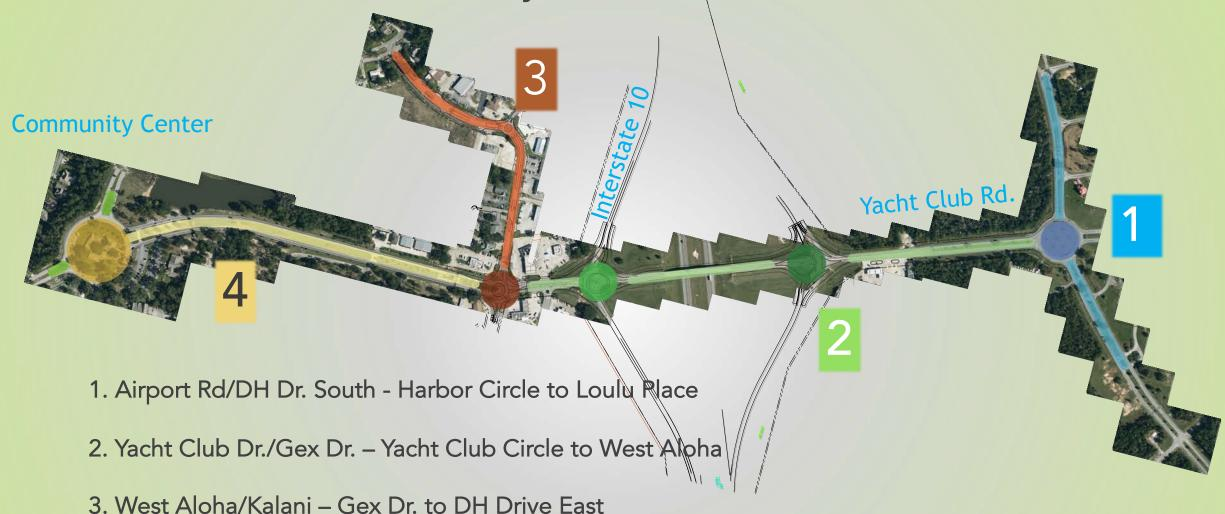




Gateway Master Plan 4/4/22 @ 6:00 – p.m. | City Hall

## Gateway to Diamondhead

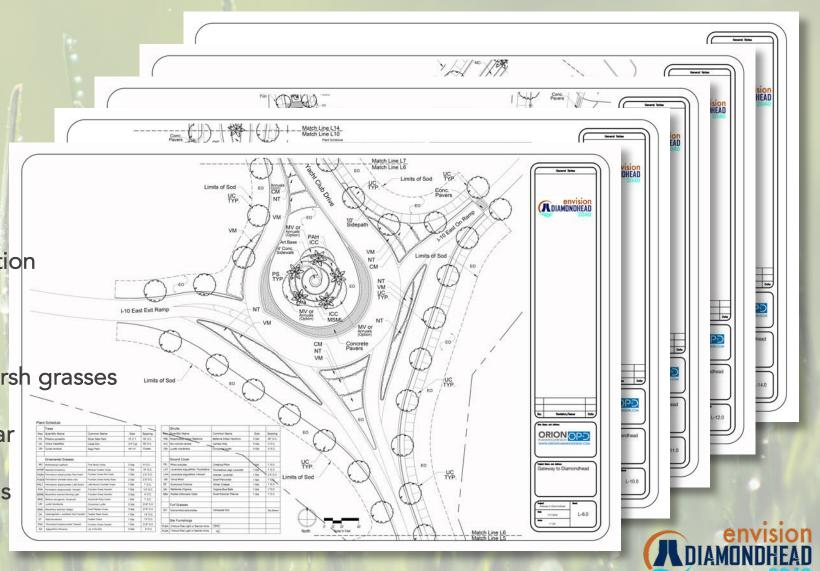


4. Gex Dr. – West Aloha to Community Center



# Gateway to Diamondhead - Design Drawings

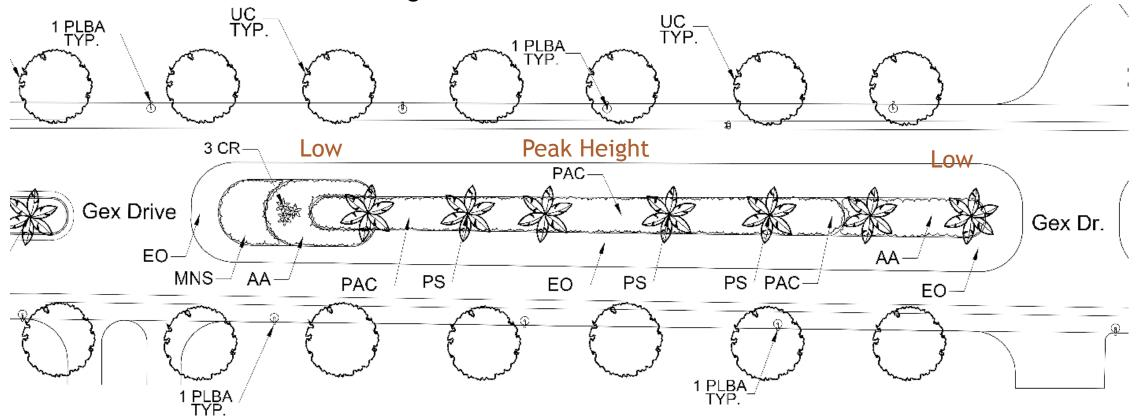
- Project Size : 1.7 miles
- 16 pages of drawings
- Plant genus and species
- Sizes and spacing
- Suitable for bidding and installation
- Hardy plants selected
- Ornamental grasses emulate marsh grasses
- Trim dormant grasses once a year
- Most species like drier conditions



### Design Drawings

Each zone has unique median plant selections.

 Plant material is 'tiered' from shortest groundcover to tallest grasses and back down to groundcover in each median.



# Gateway to Diamondhead - Plant Palette

Zone 1. Airport Road/DH Dr. South - Harbor Circle to Loulu Place



Winter Creeper



Feather Grass



'Karley Rose' Fountain Grass



# Gateway to Diamondhead - Plant Palette

#### Zone 2. Yacht Club Dr./Gex Dr. - Yacht Club Circle to West Aloha



'Thumbelina' Lavender



'Hamlin' Dwarf' Fountain Grass



'Red Head' Fountain Grass



#### Plant Palette

#### Zone 3. West Aloha/Kalani – Gex Dr. to DH Drive East



**Annual Flowers** 



Pink Muhly Grass (Native)



Crocosmia 'Lucifer'



# Gateway to Diamondhead - Plant Palette

Zone 4. Gex Dr. – West Aloha to Community Center



Lily Of The Nile



Savannah Ruby Grass



'Cassian' Fountain Grass



## Gateway to Diamondhead – Plant Palette - Street Trees




Sylvester Palm 35' on center in medians



Cedar Elm (native)
50' on center along EOP



#### Roundabouts: Similar Forms – Unique Species





Mexican Feather Grass



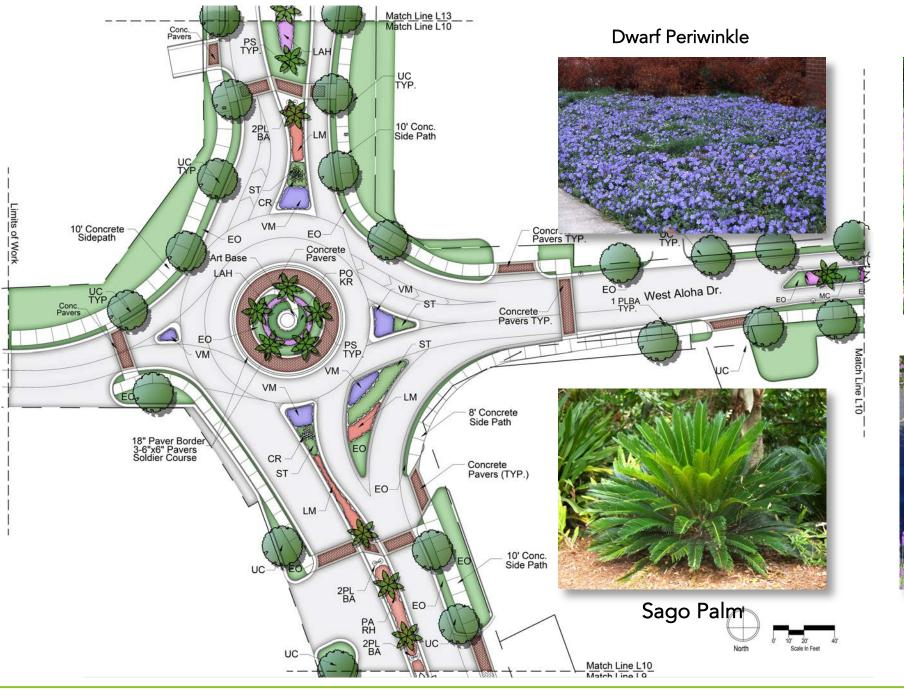
Crocosmia 'Lucifer'



Karl Forester



Miscanthus



'Karley Rose' Fountain Grass






Hidcote Lavender

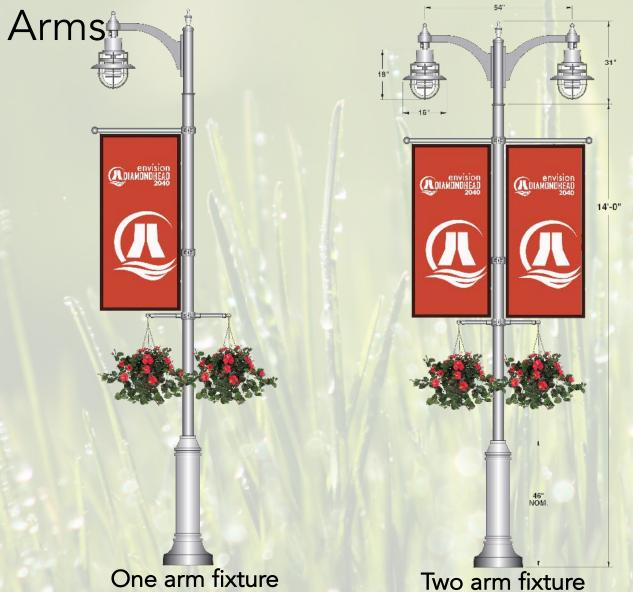


# Gateway to Diamondhead – Plant Palette





Gateway to Diamondhead - Street Lights with Banner






Installed pole light




#### Roundabouts: Public Art

- 1. Commission public art that is inspiring, whimsical and culturally relevant.
- 2. Consider a competition among local artists for each piece.
- 3. Place custom art in roundabouts, within the East Aloha District and Town Center







#### Public Art

- 1. Include artistic and functional site furnishings
- 2. Include Interactive artwork



**Benches** 



Interactive Art



Bike Rack



Interactive Art



Benches

## 3D Signage & Wayfinding Examples

- 1. Signage design that is creative and artistic
- 2. Signage that reflects an overall concept







# 3D Signage & Wayfinding Examples







